



UandKSound was founded in 2015 with a clear goal: to deliver high quality products with the best value for money. Today, all UandKSound products are designed in Europe and carefully crafted to deliver a level of performance that stands above expectations.

CONTENTS OF THE BOX

i4 Play Speakers

Operating instructions

Power cable

Remote control/batteries

We recommend that you keep the original box and packing material for future transportation.

We also recommend that you keep these operating instructions for future use.

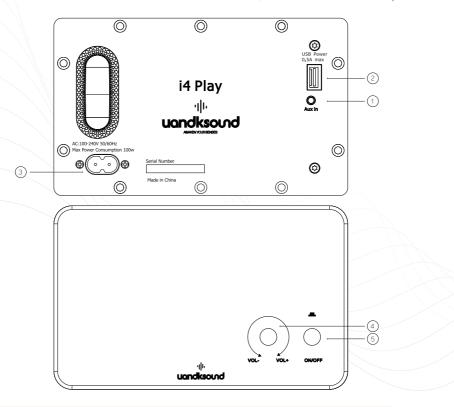
SAFETY INSTRUCTIONS



- · Unplug this product from the wall outlet before cleaning. Do not use this product near water or moisture. Do not spill liquids on the product. Clean only with a dry cloth.
- · Place the unit on a solid surface.
- Do not put it in a closed bookcase or a cabinet that may keep air from flowing through its ventilation openings.
- Do not install near any heat sources, such as radiators, heat registers, stoves or other appliances that produce heat.
- Protect the power cord from being walked on or pinched, particularly at plugs and the point where they exit from the product.
- During Lightning storms, unplug the product from the power source or if unused for long periods of time. This will prevent lightning and power-line surge damage to the product.
- Do not attempt to service this product yourself. Opening or removing covers may expose you to dangerous voltages or other hazards. Please contact the manufacturer to be referred to an authorised service centre near you.
- Do not overload wall outlets, extension cords, or integral power circuits as this can result in a risk of fire or electric shock.
- Never push any object through the product openings, as this can result in fire, electric shock, or damage.
- · Use proper power sources. Plug the product into a proper power source, as described in the operating instructions or as marked on the product.
- ⚠ · If there is a Lightning flash with an arrowhead on the product, it's intended to alert the user to the presence of un-insulated "dangerous voltage" within the product, that might be of sufficient magnitude to constitute a risk of electric shock to persons.
- A · If there is an exclamation point on the product, it's intended to alert the user that there is important operating and maintenance (servicing) information in the user manual.

USAGE, CONTROLS AND CONNECTIONS

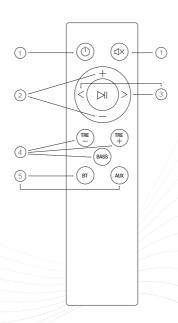
OVERVIEW OF THE BACK PANEL (INPUTS AND CONNECTIONS)



- **1. Aux:** line in for analogue sources. Connect any analogue audio source with Left/Right cable.
- **2. USB power:** charge or power any 5V/0.5A USB device, as well as firmware upgrades.
- 3. Power Plug: insert the power cable and connect to an electric outlet.
- 4. Volume
- 5. Power On/off knob

USAGE, CONTROLS AND CONNECTIONS

OVERVIEW OF THE REMOTE CONTROL



- **1. Power/Mute.** Press to turn power on or off. Press to enter mute mode
- 2. Volume up/down
- 3. Previous track (rewind)/Play (pause)/Next track (fast forward) in Bluetooth mode
- 4. Treble attenuation/increase/bass increase
- 5. Bluetooth/AUX mode selection

QUICK

- 1. Connect the speakers using the included speaker cable.
- 2. Connect the power cord into an electric outlet, the LED light on the loudspeaker will turn on.
- 3. To pair your Bluetooth device, turn on the speakers and press and hold 'BT' on your remote control for about three seconds, until the LED starts blinking. Your speakers are now in pairing mode. Activate Bluetooth on your playback device and scan for devices. Your speaker will show up as "i4 Play". Press "pair" and you're connected. The LED light on the speaker will change to solid blue. You're now ready to start listening to music!
- 4. Besides Bluetooth, your UandKSound speakers have AUX inputs, UandKSound will automatically switch between the inputs, but you can also use the included remote control to select your desired input.
- 5. We recommend a running-in time of your UandKSound speakers of approximately 15-20 hours at normal listening level before you decide on the final positioning of the speakers.

SPECIAL FUNCTIONS AND FEATURES

APU (Auto Power Up)

When the UandKSound speakers receive input from any connected source (except Phono), they will automatically power on (if powered off) and switch to the right input. This is called Auto Power.

Note: this will not happen if the speakers are already powered on and playing from another source.

Bluetooth unpairing

You can always press and hold the 'BT' button to remove all Bluetooth connections. Please note that Bluetooth pairing is only available when the Bluetooth-input is selected.




SPECIFICATIONS

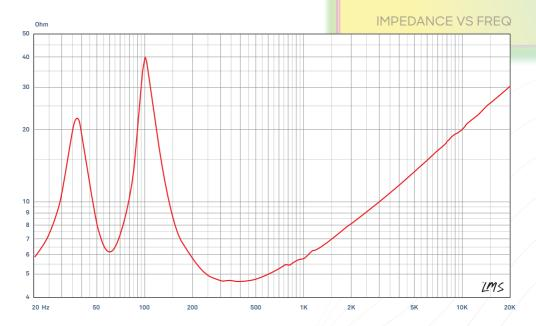
1-way active speaker system with built-in 2channel Class-D Amplifier	
Bass reflex system	
Output power	60 watts (woofers), 25 watts (treble)
Frequency range	60-22.000 Hz (± 6dB)
Tweeter	0.75" soft dome with neodymium magnet
Bass/midrange driver	5.25" Bass/midrange driver
Energy usage in standby	<0.5 watts
Inputs	L/R analog stereo-in (AUX), wireless Bluetooth 5.3
Outputs	5V/0.5A USB-charge
Auto power on/off on inputs incl. Bluetooth	
Dimensions	23.6 x 13.8 x14.8 cm (WxHxD)
Weight	2.96 kg (pcs)
Colors	Matte white with silver trim rings

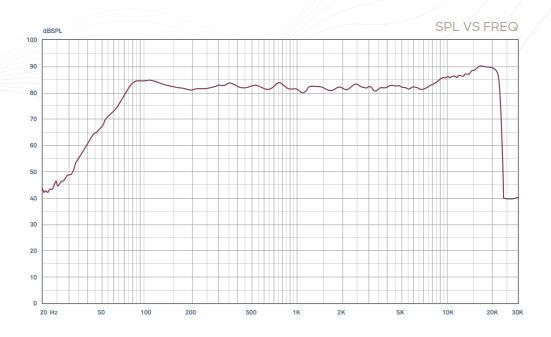






i4 PLAY





WARRANTY INFORMATION

UandKSound products are constructed by industry experts and are thoroughly tested before shipment. UandKSound passive products are warranted for a period of five (5) years and active electronics, three (3) years. This warranty is limited to manufacturer defects, either in materials or workmanship. UandKSound is not responsible for any consequential or inconsequential damage to any other unit or component or the cost for installation or extraction of any component of the audio system. In the rare case of a product failure, please contact your place of purchase or contact your UandKSound dealer for help.

WARRANTY LIMITATIONS

There are no other warranties, either express or implied, which extend the foregoing, and there are no warranties of merchantability or fitness for any particular purpose. The warranty will not cover incidental or consequential damage due to destructive or improper use of products. This includes but is no limited to burnt voice coils, overheating, bent frames, holes in the cone, or broken lead wires. This warranty gives you specific legal rights and you may also have other rights which vary from state to state.

Non-Warranty Service: if non-warranty service is required the product may be sent to the company for repair/replacement, transportation prepaid.

Thanks for purchasing our products. Please contact your nearest official distributor to know more details about the warranty conditions and installation best practices. You can also contact us by visiting: www.uandksound.com





